




The most exceptional technology Soldering Profiles

Temperature Dynamic Profiles

For an effective soldering process, soldering must be carried out under carefully calibrated conditions. The use of these profiles allows you to **control the temperature of the component** during all the phases of the soldering process.






Soldering Profiles for hand soldering tools

This new functionality allows you to control the temperature of the component during all the phases of the soldering process (preheating, soak, reflow), emulating the heating process in a reflow oven.

By using JBC soldering profiling system you can **reduce the thermal stress on components** such as multi-layer ceramic capacitors (MLCC) in accordance with IPC J-STD-001G Section 4.6 (Thermal protection).



Up to **25 dynamic profiles** can be edited to control tip temperature precisely and exported in a memory stick for future use and analysis.



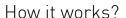
Import and export:

you can save and export settings in one click and share these parameters with other factory plants.

This means you can standardize your production and achieve minimum process variance.

Traceability with JBC Net:

the system is capable of recording process conditions and the temperature profile for every electronic assembly that passes through the assembly line.



Start mode

It indicates how to start the profile. There are two modes to choose from:

Auto-start:

The profile starts automatically when the tool is lifted from the stand. By means of the menu, you can set the time between the tool is lifted and the profile starts running ("Start delay").

Start by pedal:

The profile starts by means of the pedal. To configure the pedal settings, you must select the option "Peripherals" from the main menu.

Profile status:

STOP

Shown when the tool is ready to start the profile. The displayed time corresponds to the length of time of the profile

PLAY

Shown when the profile is running. The displayed time corresponds to the remaining time to finish the profile.

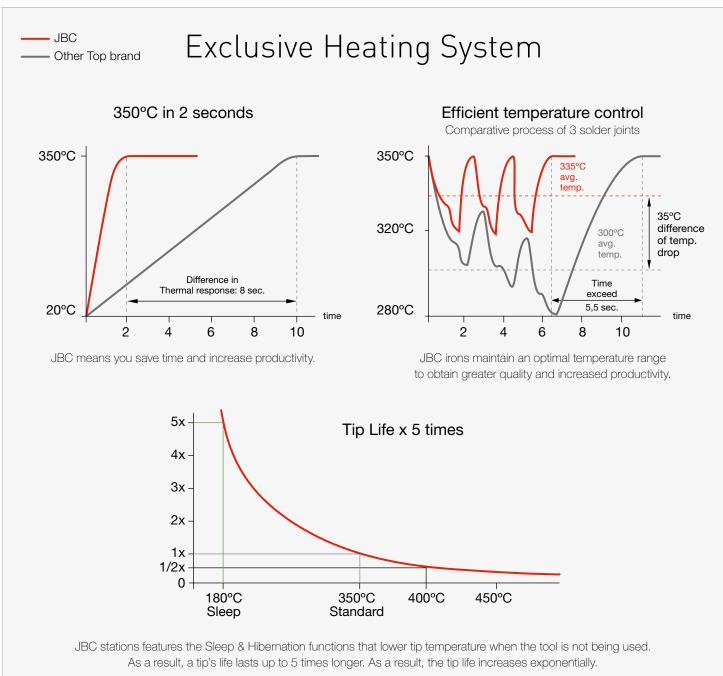
WAIT

It indicates that the profile can not be started yet because the tool has not reached the set initial conditions.









The best choice for the electronics professional





